

Model
CHEFTOP MIND.Maps™ ZERO COUNTERTOP

Combi oven Electric

5 trays GN 1/1 Hinge on the left side

Control panel with 7-segment display

Voltage: 380-415V 3N~ / 220-240V 3~ / 220-240V 1N~



Description

Concrete, robust and easy to use combi oven, ideal for handling traditional cooking processes (steaming, roasting and browning). It uses the STEAM.Plus technology to steam food and the AIR.Plus technology to distribute heat throughout the cooking chamber, ensuring uniformity and fast cooking times. Ideal for kitchens looking for maximum results, with minimum investments.

Standard cooking features

Programs

- 12 quick programs
- Store up to 99 programs

Manual cooking

- Temperature: 30 °C 260 °C
- Up to 3 cooking steps

Advanced and automatic cooking features

Unox Intensive Cooking

- DRY.Plus: rapidly extracts humidity from the cooking chamber
- STEAM.Plus: creates instant humidity
- AIR.Plus: multiple fans with reverse gear and 2 speed settings







Key features

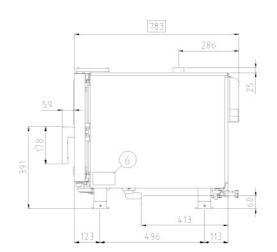
- Cooking chamber in high-resistance AISI 304 stainless steel with rounded edges
- · Double glass
- Cooking chamber lighting through LED lights embedded in the door
- Tray supports with anti-tip system
- Drip collection system integrated in the door which works even when the door is open
- 2-speed fan system and high-performance circular heating elements

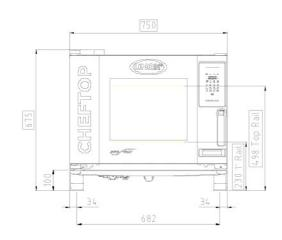
App and web services

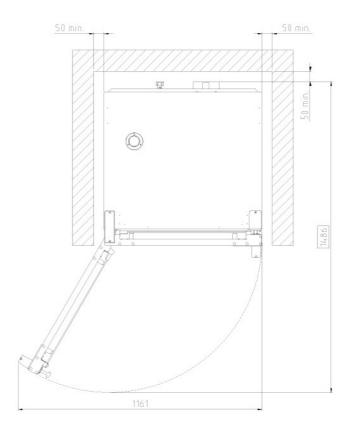
Accessories

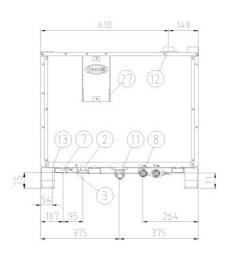
- **Neutral cabinet:** recommended solution to optimize your kitchen layout and always have everything in the right place
- **Stand:** the multifunctional support ideal for storing trays safely and placing your oven at the perfect height to work
- QUICK.Load and trolley system
- Cooking Essentials: special trays











Dimensions and weight

Width	750 mm
Depth	783 mm
Height	675 mm
Net weight	61 kg
Tray pitch	67 mm

Connection positions

2	Terminal board power supply
3	Unipotential terminal
6	Technical data plate
7	Safety thermostat
8	3/4" female NPT water inlet
10	Rotor.KLEAN™ inlet

11	Chamber drain pipe
12	Hot fumes exhaust chimney
13	Accessories connection
27	Cooling air outlet



Electrical power supply

STANDARD	
Voltage	380-415 V
Phase	~3PH+N+PE
Frequency	50 / 60 Hz
Total power	7 kW
Max Amp draw	11 A
Required breaker size	16 A
Power cable requirements*	5G x 2,5 mm^2
Plug	NOT INCLUDED
OPTION A	
Voltage	220-240 V
Phase	~3PH+PE
Frequency	50 / 60 Hz
Total power	7 kW
Max Amp draw	18 A
Max Amp draw Required breaker size	18 A 25 A
Required breaker	
Required breaker size Power cable	25 A
Required breaker size Power cable requirements*	25 A 4G x 4 mm^2
Required breaker size Power cable requirements* Plug	25 A 4G x 4 mm^2
Required breaker size Power cable requirements* Plug OPTION B	25 A 4G x 4 mm^2 NOT INCLUDED
Required breaker size Power cable requirements* Plug OPTION B Voltage	25 A 4G x 4 mm^2 NOT INCLUDED 220-240 V
Required breaker size Power cable requirements* Plug OPTION B Voltage Phase	25 A 4G x 4 mm^2 NOT INCLUDED 220-240 V ~1PH+N+PE
Required breaker size Power cable requirements* Plug OPTION B Voltage Phase Frequency	25 A 4G x 4 mm^2 NOT INCLUDED 220-240 V ~1PH+N+PE 50 / 60 Hz
Required breaker size Power cable requirements* Plug OPTION B Voltage Phase Frequency Total power	25 A 4G x 4 mm^2 NOT INCLUDED 220-240 V ~1PH+N+PE 50 / 60 Hz 7 kW
Required breaker size Power cable requirements* Plug OPTION B Voltage Phase Frequency Total power Max Amp draw Required breaker	25 A 4G x 4 mm^2 NOT INCLUDED 220-240 V ~1PH+N+PE 50 / 60 Hz 7 kW 30 A

^{*}Recommended size - observe local ordinance. Cable not included.

Installation requirements

Installations must comply with all local electrical systems, particularly as for minimum wire gauge required for field connection, hydraulic and ventilation supply. Exhaust and fume analysis must be performed in case of gas ovens.

Register to DDC Service to access data and product specifications. www.ddc.unox.com