# SALAD DRIER ES-100 230/50-60/1

Capacity per cycle: 6 Kg. / 10 gal.



P/N 1000700



# SALES DESCRIPTION

Fast, sleek, quiet, user-friendly, safe, smooth running commercial salad spinner, designed to efficiently dry up to 6 Kg. / 10 gal. of salad per cycle at a maximum speed of 900rpm.

Portable. Equipped with locking wheels. Cycle memory. 2-speed-appliance.

- ✓ Sammic salad spinners dry lettuce and other vegetables in as low as 1-3 minutes owing to their fast speed (900 r.p.m), ensuring good product quality.
- Equipped with powerful three-phase motors controlled by highly reliable electronic speed variator, which enables the salad dryer to be connected to a single-phase electrical mains supply.
- Stainless steel construction.
- Lightweight and removable stainless steel basket.
- ✓ Compact geometry: easily fits under conventional standard counter-
- Equipped with castors allowing the operator to wheel unit around the kitchen and under a countertop for easy storage.
- √ Transparent, heavy duty lid for ease of control.
- ✓ Lid equipped with a self-opening mechanism, for ease of access to basket.
- √ User-friendly, waterproof control panel. Advanced features
- ✓ Electronic timer with 3 fixed cycles.
- √ Weight distribution detection system (VCS) to prevent rattling of the unit. Self lock-in mechanism to ensure basket is properly secured before cycle starts.
- ✓ Braking system safety mechanism: allowing basket to stop turning as soon as lid opens.
- An indicator appears when the door is open.

#### **NCLUDES**

Castors with brake.

√ Stainless steel drying basket.

## **OPTIONAL**

Additional stainless steel

drying basket.

### **Accessories**

☐ Stainless Steel Basket set

## **S**PECIFICATIONS

Capacity per load: 6 Kg

Capacity per operation (lettuces): 5-8

Drainer hourly production: 120 Kg - 360 Kg

Timer (min-max): 60 " - 120 " - 180 "

2 speed: (350 rpm - 900 rpm)

Motor speed: 900 rpm Total loading: 550 W

Electrical supply:  $230 \, V / 50-60 \, Hz / 1 \sim$ 

Plug: EU (SCHUKO 2P+G)

Basket dimensions: 342 mm x 337 mm

#### External dimensions (WxDxH)

- √ Width: 540 mm
- √ Depth: 750 mm
- ✓ Height: 665 mm

Net weight: 48 Kg

#### **Crated dimensions**

660 x 820 x 860 mm Gross weight: 55 Kg





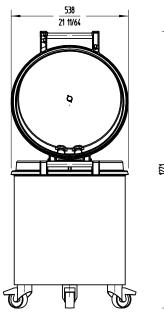


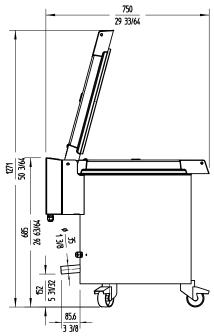
# SALAD DRIER ES-100 230/50-60/1

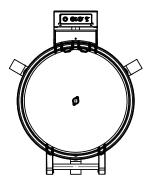
Capacity per cycle: 6 Kg. / 10 gal.



P/N 1000700







Sammic | www.sammic.com Food Service Equiment Manufacturer

Polígono Basarte, 1. 20720 Azkoitia, Spain phone +34 943 15 72 36 sales@sammic.com



Project	Date
Item	Qty

Approved